

Search

ELEGENavigator

University of Akron Main Campus

302 Buchtel Common, Akron, Ohio 4432

General information: (330) 972-7111 Website: www.uakron.edu/ 4-year, Public Type:

Awards offered: Less than one year certificate

One but less than two years certificate

Associate's degree Bachelor's degree Postbaccalaureate certificate Master's degree

Post-master's certificate
Doctor's degree - research/scholarship
Doctor's degree - professional practice

Campus setting: City: Midsize Campus housing:

Student population: 13,465 (11,323 undergraduate)

Student-to-faculty ratio: 16 to 1



IPEDS ID: 200800

GENERAL INFORMATION

Admissions www.uakron.edu/admissions/

Apply Online www.uakron.edu/admissions/u dergraduate/admission_procedures/index.dot

Financial Aid www.uakron.edu/finaid/ **Net Price Calculator** npc.collegeboard.org/app/uakron Tuition Policies for Servicemembers and Veterans www.uakron.edu/veterans/

Disability Services www.uakron.edu/access Athletic Graduation Rates www.uakron.edu/ir/student-right-to-know.dot

Mission Statement

(1) The university of Akron maintains a commitment to: (a) Provide learning opportunities for the full spectrum of students; (b) Create and discover knowledge through basic and applied research and creative activity; (c) Create a learning environment with emphasis on a full collegiate experience for each student, leading to opportunities for cognitive, social, and personal development; (d) Provide a forum for the examination of ideas and concepts and the generation of scholarly dialogue within the established principles of academic freedom; (e) Encourage opportunities for interdisciplinary study and research; (f) Strive for continued improvement of the teaching and learning environment; (g) Prepare career oriented people for professional leadership roles in regional, national, and international orgalizations and institutions; and (h) Offer appropriate educational and professional services to its various constituencies within available resources and established continuing education and outreach philosophies. (2) In addition, the location of the university of Akron in the northeastem Ohio region mandates a concern for the unique higher educational, economic, and cultural needs of this area. (3) The university of Akron mission statement: the university of Akron, a publicly assisted metropolitan institution, strives to develop enlightened members of society. It offers comprehensive programs of instruction from associate through doctoral levels; pursues a vigorous agenda of research in the arts, sciences, and professions; and provides service to the community. The university pursues excellence in undergraduate education and distinction in selected areas of graduate instruction, inquiry, and creative activity. creative activity.

Federal Aid

Eligible students may receive Pell Grants and other federal aid (e.g. Direct Loans).

For-credit instruction programs offered

Occupational

Academic Continuing professional

Recreational or avocational (leisure) programs Adult basic or high school equivalency

Noncredit education offered Workforce Education Contract Training/Customized Training Remedial Education Recreational/Avocational/Leisure/Personal Enrichment

Adult High School Diploma or Equivalent English as a Second Language Continuing Professional Education

Credit Accepted

Credit for life experiences
Advanced placement (AP) credits

Special Learning Opportunities
Distance education – undergraduate programs offered
Distance education – graduate programs offered

ROTC (Army, Air Force) Study abroad

Weekend/evening college
Undergraduate research (co-curricula)
Teacher certification (below the postsecondary level)

Comprehensive transition and postsecondary program for students with intellectual disabilities

Student Services

Academic/career counseling service Employment services for students Placement services for completers

On-campus day care for students' children Undergraduate students enrolled who are formally registered with

office of disability services 3% or less

Carnegie Classification
Doctoral Universities: High Research Activity

Religious Affiliation

FACULTY AND GRADUATE ASSISTANTS BY PRIMARY FUNCTION, FALL 2022	FULL TIME	PART TIME
Total faculty	476	625
Instructional	476	625
Research and public service	0	0
Total graduate assistants	-	400
Instructional	-	259
Research	-	141

TUITION, FEES, AND ESTIMATED STUDENT EXPENSES

ESTIMATED EXPENSES FOR FULL-TIME BEGINNING UNDERGRADUATE STUDENTS

Beginning students are those who are entering postsecondary education for the first time.

ESTIMATED EXPENSES FOR ACADEMIC YEAR	2019-2020	2020-2021	2021-2022		HANGE 2021- TO 2022-2023
Tuition and fees					
In-state	\$11,636	\$11,881	\$11,880	\$12,427	4.6%

ESTIMATED EXPENSES FOR ACADEMIC YEAR	2019-2020	2020-2021	2021-2022	2022-2023	% CHANGE 2021- 2022 TO 2022-2023
Out-of-state	\$11,636	\$11,881	\$11,880	\$15,500	30.5%
Books and supplies	\$1,000	\$1,000	\$1,000	\$1,000	0.0%
Living arrangement					
On Campus					
Room and board	\$12,296	\$12,296	\$10,424	\$12,410	19.1%
Other	\$2,520	\$2,520	\$2,520	\$2,520	0.0%
Off Campus					
Room and board	\$12,291	\$12,291	\$12,960	\$11,490	-11.3%
Other	\$3,120	\$3,120	\$3,120	\$3,196	2.4%
Off Campus with Family					
Other	\$3,066	\$3,066	\$3,066	\$3,066	0.0%
TOTAL EXPENSES	2019-2020	2020-2021	2021-2022	2022-2023	% CHANGE 2021- 2022 TO 2022-2023
In-state					
On Campus	\$27,452	\$27,697	\$25,824	\$28,357	9.8%
Off Campus	\$28,047	\$28,292	\$28,960	\$28,113	-2.9%
Off Campus with Family	\$15,702	\$15,947	\$15,946	\$16,493	3.4%
Out-of-state					
On Campus	\$27,452	\$27,697	\$25,824	\$31,430	21.7%
Off Campus	\$28,047	\$28,292	\$28,960	\$31,186	7.7%
Off Campus with Family	\$15,702	\$15,947	\$15,946	\$19,566	22.7%

MULTIYEAR TUITION CALCULATOR

Estimate the total tuition and fee costs over the duration of a typical program.

AVERAGE GRADUATE STUDENT TUITION AND FEES FOR ACADEMIC YEAR	2022-2023
In-state tuition	\$7,958
In-state fees	\$1,109
Out-of-state tuition	\$13,464
Out-of-state fees	\$1,109
ALTERNATIVE TUITION PLANS AND PROMISE PROGRAM	

TYPE OF PLAN	OFFERED
Tuition guarantee plan	X
Prepaid tuition plan	
Tuition payment plan	X
Other alternative tuition plan	

■ Does not participate in Promise program

─ FINANCIAL AID

UNDERGRADUATE STUDENT FINANCIAL AID, 2021-2022

Full-time Beginning Undergraduate Students

Beginning students are those who are entering postsecondary education for the first time.

TYPE OF AID	NUMBER AWARDED AID	PERCENT AWARDED AID	TOTAL AMOUNT OF AID AWARDED	AVERAGE AMOUNT OF AID AWARDED
Any student financial aid ¹	2,061	98%		
Grant or scholarship aid	2,020	96%	\$17,220,424	\$8,525
Federal grants	902	43%	\$4,412,030	\$4,891
Pell grants	409	19%	\$1,869,509	\$4,571
Other federal grants	682	32%	\$2,542,521	\$3,728
State/local government grant or scholarships	656	31%	\$1,413,613	\$2,155
Institutional grants or scholarships	1,977	94%	\$11,394,781	\$5,764
Student loan aid	972	46%	\$6,745,629	\$6,940
Federal student loans	935	44%	\$4,921,625	\$5,264
Other student loans	162	8%	\$1,824,004	\$11,259

Includes students awarded Federal work study aid and aid from other sources not listed above.

All Undergraduate Students

TYPE OF AID	NUMBER AWARDED AID	PERCENT AWARDED AID	TOTAL AMOUNT OF AID AWARDED	AVERAGE AMOUNT OF AID AWARDED
Degree/certificate-seekin	g			
Grant or scholarship aid 1	8,676	78%	\$68,521,427	\$7,898
Pell grants	3,614	33%	\$17,584,138	\$4,866
Federal student loans	4,503	41%	\$27,484,533	\$6,104
Non-degree/non-certifica	te-seeking			
Grant or scholarship aid ¹	9	1%	\$32,706	\$3,634

- 1 Grant or scholarship aid includes aid awarded, from the federal government, state or local government, the institution, and other sources known by the institution.
- For more information on Student Financial Assistance Programs or to apply for financial aid via the web, visit Federal Student Aid.

NET PRICE

AVERAGE NET PRICE FOR FULL-TIME BEGINNING STUDENTS

Full-time beginning undergraduate students who paid the in-state or in-district tuition rate and were awarded grant or scholarship aid from federal, state or local governments, or the institution.

	2019-2020	2020-2021	2021-2022
Average net price	\$17,328	\$17,443	\$14,667

Full-time beginning undergraduate students who paid the in-state or in-district tuition rate and were awarded Title IV aid by income.

AVERAGE NET PRICE BY INCOME	2019-2020	2020-2021	2021-2022
\$0 - \$30,000	\$14,420	\$19,490	\$11,804
\$30,001 - \$48,000	\$15,510	\$20,198	\$11,665
\$48,001 - \$75,000	\$18,860	\$22,975	\$13,623
\$75,001 – \$110,000	\$20,778	\$24,697	\$17,467
\$110,001 and more	\$20,842	\$24,958	\$18,957

- Average net price is generated by subtracting the average amount of federal, state/local government, or institutional grant or scholarship aid from the total cost of attendance. Total cost of attendance is the sum of published tuition and required fees (lower of in-district or in-state), books and supplies, and the weighted average for room and board and other expenses.
- Beginning students are those who are entering postsecondary education for the first time
- Title IV aid to students includes grant aid, work study aid, and loan aid. These include: Federal Pell Grant, Federal Supplemental Educational Opportunity Grant (FSEOG), Academic Competitiveness Grant (ACG), National Science and Mathematics Access to Retain Talent Grant (National SMART Grant), Teacher Education Assistance for College and Higher Education (TEACH) Grant, Federal Work-Study, Federal Perkins Loan, Subsidized Direct or FFEL Stafford Loan, and Unsubsidized Direct or FFEL Stafford

NET PRICE CALCULATOR

An institution's net price calculator allows current and prospective students, families, and other consumers to estimate the net price of attending that institution for a particular student.

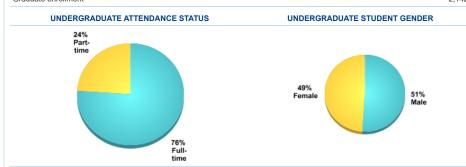
Visit this institution's net price calculator

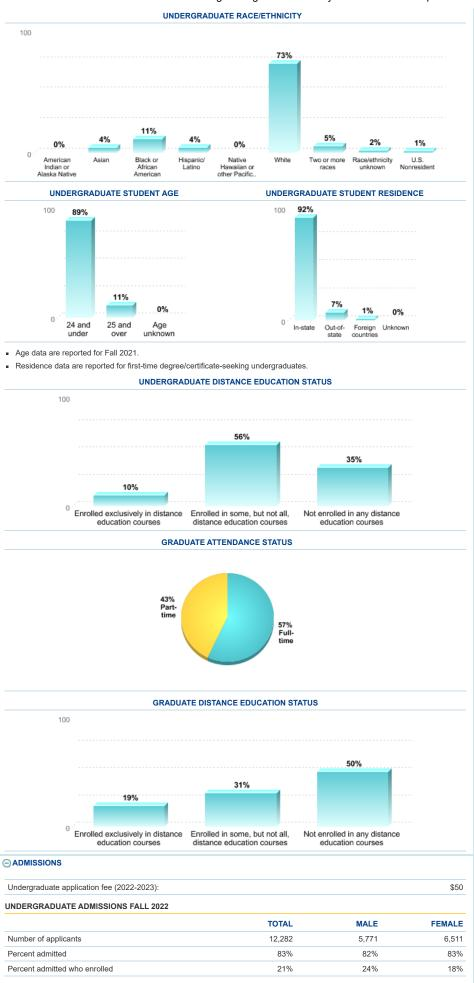
npc.collegeboard.org/app/uakron

⊝ ENROLLMENT

FALL 2022

TALL EVEL	
TOTAL ENROLLMENT	13,465
Undergraduate enrollment	11,323
Undergraduate transfer-in enrollment	383
Graduate enrollment	2,142





ADMISSIONS CONSIDERATIONS	REQUIRED TO BE CONSIDERED	NOT REQUIRED, BUT CONSIDERED	NOT CONSIDERED
Secondary school GPA	Х		
Secondary school rank			Х
Secondary school record		X	
Completion of college-preparatory program	Х		
Recommendations		X	
Formal demonstration of competencies		Х	
Work experience			×
Personal statement or essay		Х	
Legacy status	Not applicable		>
ADMISSION TEST SCORES	REQUIRED TO BE CONSIDERED	NOT REQUIRED, BUT CONSIDERED (TEST OPTIONAL)	NOT CONSIDERED (TEST BLIND
SAT / ACT		Х	
Other Test (Wonderlic,WISC-III,etc)			>
English Proficiency Test	Х		
EST SCORES: FALL 2022 (ENROLLED FIRST-TIM	ME STUDENTS)		
STUDENTS SUBMITTING SCORES		NUMBER	PERCENT
SAT		374	18%
ACT		1,623	77%
TEST SCORES	25TH PERCENTILE*	50TH PERCENTILE** (MEDIAN)	75TH PERCENTILE**
SAT Evidence-Based Reading and Writing	490	540	610
SAT Math	490	550	620
ACT Composite	18	22	25
ACT English	16	21	24
		22	20

- 25% of students scored at or below
- 50% of students scored above and 50% scored below (i.e., midpoint of the test score distribution)
- *** 25% of students scored above
- Data apply to first-time degree/certificate-seeking students.

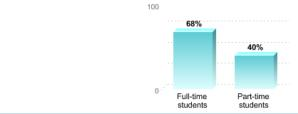
 Institutions are asked to report test scores only if they are required for admission. If an institution reports less than 5 students for any of the test scores, percentiles are not reported.

○ RETENTION AND GRADUATION RATES

FIRST-TO-SECOND YEAR RETENTION RATES

Retention rates measure the percentage of first-time students who are seeking bachelor's degrees who return to the institution to continue their studies the following fall.

RETENTION RATES FOR FIRST-TIME STUDENTS PURSUING BACHELOR'S DEGREES



Percentage of Students Who Began Their Studies in Fall 2021 and Returned in Fall 2022

OVERALL GRADUATION RATE AND TRANSFER-OUT RATE

The overall graduation rate is also known as the "Student Right to Know" or IPEDS graduation rate. It tracks the progress of students who began their studies as **full-time**, **first-time degree- or certificate-seeking students** to see if they complete a degree or other award such as a certificate within 150% of "normal time" for completing the program in which they are enrolled.

Some institutions also report a transfer-out rate, which is the percentage of the full-time, first-time students who transferred to another institution without completing at the current institution.

Note that not all students at the institution are tracked for these rates. Students who have already attended another postsecondary institution, or who began their studies on a part-time basis, are not tracked for this rate. At this institution, 64 percent of entering students were counted as "full-time, first-time" in 2022.

OVERALL GRADUATION AND TRANSFER-OUT RATES FOR STUDENTS WHO BEGAN THEIR STUDIES IN FALL 2016



Percentage of Full-time, First-Time Students Who Graduated or Transferred Out Within 150% of "Normal Time" to Completion for Their Program

BACHELOR'S DEGREE GRADUATION RATES

Bachelor's degree graduation rates measure the percentage of entering students beginning their studies full-time and are planning to get a bachelor's degree and who complete their degree program within a specified amount of time.

GRADUATION RATES FOR STUDENTS PURSUING BACHELOR'S DEGREES



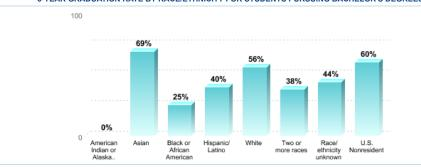
Percentage of Full-time, First-time Students Who Graduated in the Specified Amount of Time and Began in Fall 2014 or Fall 2016

6-YEAR GRADUATION RATE BY GENDER FOR STUDENTS PURSUING BACHELOR'S DEGREES



Percentage of Full-time, First-time Students Who Began Their Studies in Fall 2016 and Received a Degree or Award Within 150% of "Normal Time" to Completion for Their Program

6-YEAR GRADUATION RATE BY RACE/ETHNICITY FOR STUDENTS PURSUING BACHELOR'S DEGREES

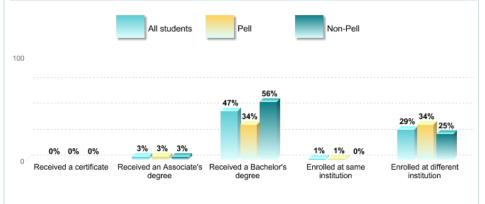


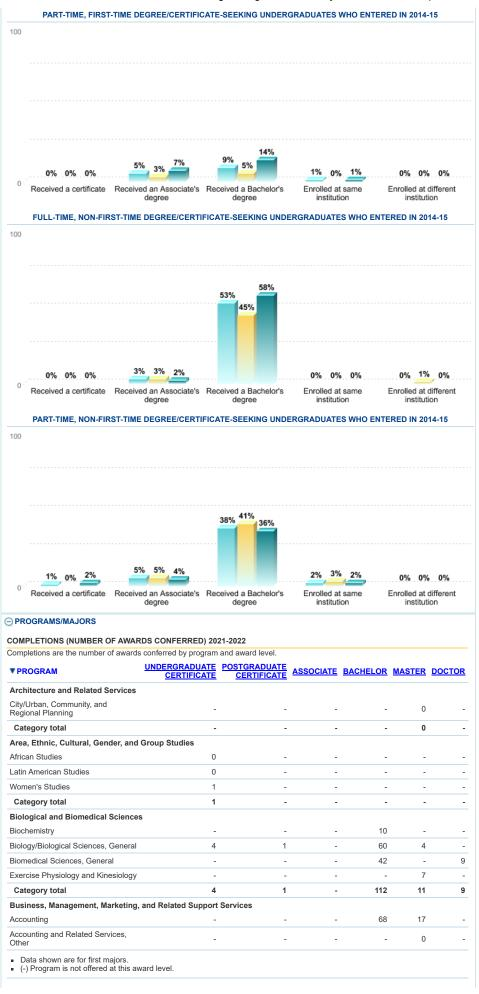
Percentage of Full-time, First-time Students Who Began Their Studies in Fall 2016 and Received a Degree or Award Within 150% of "Normal Time" to Completion for Their Program

OUTCOME MEASURES

• Alternative measures of student success are reported by degree-granting institutions to describe the outcomes of degree/certificate-seeking undergraduate students who are not only first-time, full-time students, but also part-time attending and non-first-time (transfer-in) students. These measures are also reported for students receiving Pell grants and those students that do not receive Pell grants. These measures provide the 8-year award-completion rates by award level (certificates, associate's and bachelor degrees) after entering an institution. For students who did not earn any undergraduate award after 8-years of entry, the enrollment statuses are reported as either still enrolled at the institution, or subsequently transferred out of the institution. Unlike the Graduation Rates data, all reporting institutions must report on their transfer outs regardless if the institution has a mission that provides substantial transfer preparation.

FULL-TIME, FIRST-TIME DEGREE/CERTIFICATE-SEEKING UNDERGRADUATES WHO ENTERED IN 2014-15





▼ PROGRAM	UNDERGRADUATE CERTIFICATE	POSTGRADUATE CERTIFICATE	ASSOCIATE	BACHELOR	MASTER	DOCTO
Accounting Technology/Technician and Bookkeeping	0	-	0	-	-	
Administrative Assistant and Secretarial Science, General	-	-	0	-	-	
Business Administration and Management, General	0	-	2	35	11	
Business Administration, Management and Operations, Other	-	-	-	-	56	
Business, Management, Marketing,	_	_	0	_		
and Related Support Services, Other Business/Commerce, General	_	_		2		
E-Commerce/Electronic Commerce	-		-	0	-	
Entrepreneurship/Entrepreneurial	1	_	_	_	_	
Studies Fashion Merchandising			0			
Finance and Financial Management	_			0		
Services, Other					3	
Finance, General Financial Planning and Services		-		38	-	
Hospitality	<u>'</u>		0			
Administration/Management, General		-	0			
Hotel/Motel Administration/Management	-	-	0	-	-	
Human Resources Management/Personnel Administration, General	-	0	-	25	0	
nsurance	0	-	-	-	1	
International Business/Trade/Commerce	0	-	-	7	0	
International Finance	-	-	-	-	0	
Logistics, Materials, and Supply	-	-	-	-	1	
Chain Management Management Information Systems and Services, Other	-	0	-	-	0	
Management Information Systems,		_		0		
General Management Science	_				7	
Marketing, Other	-	-	_	0	-	
Marketing/Marketing Management,	-	-	0	92	7	
General Merchandising and Buying			0			
Operations	-	-		-		
Office Management and Supervision	14	-	0	-	-	
Operations Management and Supervision	-	0	-	34	-	
Organizational Leadership	-	-	-	63	0	
Restaurant/Food Services Management	0	-	0	-	-	
Sales, Distribution, and Marketing Operations, General	-	-	-	33	-	
Selling Skills and Sales Operations	19	-	-	-	-	
Small Business Administration/Management	0	-	0	-	-	
Taxation	-	-	-	-	4	
Category total	35	0	2	417	107	
Communication, Journalism, and R	elated Programs					
Communication and Media Studies, Other	34	-	-	-	-	
Communication, General	13	-	2	-	3	
Journalism, Other	-	-	-	0	-	
Organizational Communication, General	34	-	-	16	-	
Public Relations/Image Management	-	-	-	25	-	
Radio and Television	-	-	-	30	-	
Radio, Television, and Digital Communication, Other	-	-	-	1	-	
Speech Communication and Rhetoric	-	-	-	1	5	
Category total	81	-	2	73	8	
Computer and Information Sciences	and Support Service	es				
Computer and Information Systems Security/Auditing/Information Assurance	0		-	37	-	
Computer Programming, Other	-	-	-	1	-	

PROGRAM	UNDERGRADUATE CERTIFICATE	CERTIFICATE	ASSOCIATE	BACHELOR	MASTER	DOCTO
Computer Programming/Programmer, General	-	-	10	34	-	
Computer Science	0	_	_	0	5	
Computer Systems Analysis/Analyst	1	_	1	-	_	
Computer Systems Networking and						
Telecommunications	0	-	0	12	-	
nformation Science/Studies	-	-	-	8	7	
System, Networking, and LAN/WAN Management/Manager	-	-	14	-	-	
Web Page, Digital/Multimedia and nformation Resources Design	0	-	-	-	-	
Category total	1	-	25	92	12	
Culinary, Entertainment, and Perso						
Culinary Arts/Chef Training	-	-	0	-	-	
Category total	-	-	0		-	
Education						
Art Teacher Education	-	-	-	7	0	
Counselor Education/School Counseling and Guidance Services	-	-	-	-	14	
				10	10	
Curriculum and Instruction Orama and Dance Teacher	-	-	-	18	10	
Education	-			-	0	
Early Childhood Education and	_	_		0	_	
[eaching						
Education, Other	-	-	0	-	-	
Education/Teaching of Individuals in Early Childhood Special Education Programs	-	-	-	77	0	
Educational Assessment, Evaluation, and Research, Other	-	1	-	-	2	
Educational Leadership and Administration, General	-	-	-	-	3	
Educational/Instructional Technology	-	0	-	-	0	
Elementary Education and Teaching	-	-	-	-	0	
English/Language Arts Teacher Education	-	-	-	7	5	
Family and Consumer Sciences/Home Economics Teacher Education	-	-	-	1	-	
French Language Teacher Education	ı -	-	-	0	0	
Health Teacher Education	-	-	-	0	-	
Higher Education/Higher Education Administration	-	0	-	-	2	
lunior High/Intermediate/Middle School Education and Teaching	-	-	-	7	-	
Mathematics Teacher Education	-	-	-	12	0	
Music Teacher Education	-	-	-	9	2	
Physical Education Teaching and	-	-	-	0	0	
Coaching Reading Teacher Education	_		-		9	
Science Teacher Education/General				7	1	
Science Teacher Education				-	0	
Secondary Education and Teaching Social and Philosophical	-	-	-	-		
Foundations of Education			-	-	0	
Social Studies Teacher Education	-	-	-	15	4	
Spanish Language Teacher Education	-	-	-	0	0	
Special Education and Teaching, Seneral	-	-	-	20	0	
Feaching English as a Second or Foreign Language/ESL Language nstructor	3	1	-	-	-	
Category total	3	2	0	180	52	
Engineering						
Aerospace, Aeronautical, and Astronautical/Space Engineering, General	-	-	-	17	-	
Bioengineering and Biomedical Engineering	-	-	-	51	-	
	24		_	60	4	
Chemical Engineering		-	-	00	+	
Chemical Engineering Civil Engineering, General	-	_	_	52	15	

▼PROGRAM	UNDERGRADUATE CERTIFICATE	CERTIFICATE	ASSOCIATE	BACHELOR	MASTER	DOCTO
Electrical and Electronics Engineering	-	-	-	37	4	
Engineering, General	-	-	-	4	1	
Mechanical Engineering	-	-	-	170	17	•
Nuclear Engineering	-	0	-	-	-	
Polymer/Plastics Engineering	-	-	-	0	7	
Structural Engineering	-	0	-	-	-	
Category total	24	0	-	424	48	3
Engineering/Engineering-related Tec	hnologies/Technicia	ins				
Chemical Engineering Technology/Technician	7	-	-	-	-	
Construction Engineering Technology/Technician	5	-	20	21	-	
Drafting and Design Technology/Technician, General	0	-	0	-	-	
Electrical, Electronic, and Communications Engineering Technology/Technician	0	-	13	16	-	
Engineering/Engineering-Related Technologies/Technicians, Other	-	-	4	-	-	
Manufacturing Engineering Technology/Technician	-	-	12	9	-	
Mechanical/Mechanical Engineering Technology/Technician	-	-	33	42	-	
Quality Control Technology/Technician	0	-	-	-	-	
Surveying Technology/Surveying	24	-	8	8	-	
Category total	36	-	90	96	-	
English Language and Literature/Let Creative Writing	ters -	-	-	-	4	
English Language and Literature, General	-	0	-	18	4	
Professional, Technical, Business, and Scientific Writing	0	-	-	-	-	
Writing, General	-	1	-	-	0	
Category total	0	1	-	18	8	
Family and Consumer Sciences/Hum				7	0	
Apparel and Textiles, General	-		-	7	0	
Child Care and Support Services Management	3	-	-	-	-	
Child Development	0	-	0	15	0	
Family and Consumer Sciences/Human Sciences, Other	-	-	-	-	1	
Family Systems	33	-	-	-	-	
Foods, Nutrition, and Wellness Studies, General	-	-	-	0	0	
Housing and Human Environments, General	-	-	-	8	-	
Category total	36	-	0	30	1	
Foreign Languages, Literatures, and	Linguistics					
Chinese Language and Literature	-	0	-	-	-	
French Language and Literature	-	-	-	1	-	
Linguistics Sign Language Interpretation and	20	-	-	-	-	
Translation		-			-	
Spanish Language and Literature	13	-	-	2	0	
Category total	33	0	-	3	0	
Health Professions and Related Prog	rams		_	_		
Athletic Training/Trainer	-	-	0	0	-	
Audiology/Audiologist Audiology/Audiologist and Speech-	-	-	-	-	49	
Language Pathology/Pathologist				20		
Clinical Nutrition/Nutritionist Clinical/Medical Social Work	-	- 14	-	22	-	
Communication Sciences and	-	14	-		-	
Disorders, General Distetics/Dietitian	-	-	-	29	-	
	-	-	-	U		
Emergency Medical Technology/Technician (EMT Paramedic)	-	-	6	-	-	
Geriatric Nurse/Nursing	-	0	-	-	9	
 Data shown are for first majors. 	ırd level.					

▼ PROGRAM	UNDERGRADUATE CERTIFICATE	CERTIFICATE	ASSOCIATE	BACHELOR	MASTER	DOCTO
Health Professions and Related Clinical Sciences, Other	-	-	0	6	-	
Health/Health Care Administration/Management	1	0	-	-	0	
Kinesiotherapy/Kinesiotherapist	-	-	-	29	0	
Marriage and Family Therapy/Counseling	-		-	-	19	
Medical Office	2		1			
Management/Administration Medical Radiologic						
Technology/Science - Radiation Therapist	-	-	1			
Medical/Clinical Assistant	-	-	0	-	-	
Mental and Social Health Services and Allied Professions, Other	-	-	-	-	-	
Mental Health Counseling/Counselor	-	3	-	-	32	
Nursing Practice	-	-	-	-	-	
Physical Therapy/Therapist	-	-	-	0	-	
Pre-Medicine/Pre-Medical Studies	-	-	-	0	-	
Pre-Physical Therapy Studies	-	-	-	35	-	
Public Health, General	-	-	-	-	0	
Registered Nursing/Registered Nurse	-	4	-	191	61	
Respiratory Care Therapy/Therapist Substance Abuse/Addiction	-	-	-	20	-	
Counseling	2	-	- 0	-	-	
Surgical Technology/Technologist	-					
Category total	5	21	8	332	170	2
History Asian History	0	-	-	-	-	
History, General	-	-	-	10	0	
Category total	0	-	-	10	0	
Corrections Criminal Justice/Law Enforcement Administration	-	-	5	-	-	
Criminal Justice/Police Science Criminal Justice/Safety Studies	-	-	0	82	-	
Crisis/Emergency/Disaster Management	-	-	-	11	-	
Cyber/Computer Forensics and Counterterrorism		-		5	_	
Financial Forensics and Fraud		-	_	_	1	
Investigation						
	-	-	0			
Technology/Technician	-	-		4.		
Technology/Technician Fire Protection, Other	- - 4	-	0	14	-	
Technology/Technician Fire Protection, Other Forensic Science and Technology Law Enforcement Intelligence			0			
Technology/Technician Fire Protection, Other Forensic Science and Technology Law Enforcement Intelligence Analysis	4		0	-	-	
Technology/Technician Fire Protection, Other Forensic Science and Technology Law Enforcement Intelligence Analysis Category total	4	-	0 -	17	-	
Technology/Technician Fire Protection, Other Forensic Science and Technology Law Enforcement Intelligence Analysis Category total Legal Professions and Studies Advanced Legal Research/Studies,	4	-	0 -	17	-	
Technology/Technician Fire Protection, Other Forensic Science and Technology Law Enforcement Intelligence Analysis Category total Legal Professions and Studies Advanced Legal Research/Studies, General	4	- - -	0 - - - 5	- 17 129	- - 1	
Technology/Technician Fire Protection, Other Forensic Science and Technology Law Enforcement Intelligence Analysis Category total Legal Professions and Studies Advanced Legal Research/Studies, General Health Law	4	33	0 - - 5	- 17 129	- - 1	10
Technology/Technician Fire Protection, Other Forensic Science and Technology Law Enforcement Intelligence Analysis Category total Legal Professions and Studies Advanced Legal Research/Studies, General Health Law Law	4 - 4	- - - 33	0 - - 5	- 17 129 -	- 1 7	10
Technology/Technician Fire Protection, Other Forensic Science and Technology Law Enforcement Intelligence Analysis Category total Legal Professions and Studies Advanced Legal Research/Studies, General Health Law Law	4 - 4 - -	- - - 33 1	0 - - 5 - -	- 17 129 -	- 1 7 -	
Technology/Technician Fire Protection, Other Forensic Science and Technology Law Enforcement Intelligence Analysis Category total Legal Professions and Studies Advanced Legal Research/Studies, General Health Law Law Legal Assistant/Paralegal Category total Liberal Arts and Sciences, Genera	4 - 4 - - - 0 0	- - 33 1 - - - 34	0 - - 5 - - - 0	- 17 129 - - - -	- - 1 7 - - - 7	
Technology/Technician Fire Protection, Other Forensic Science and Technology Law Enforcement Intelligence Analysis Category total Legal Professions and Studies Advanced Legal Research/Studies, General Health Law Legal Assistant/Paralegal Category total Liberal Arts and Sciences, General Humanities/Humanistic Studies	4 - 4 - - - 0 0	- - 33 1 - - -	0 - - 5 - - -	- 17 129 - - -	- 1 7 - -	
Technology/Technician Fire Protection, Other Forensic Science and Technology Law Enforcement Intelligence Analysis Category total Legal Professions and Studies Advanced Legal Research/Studies, General Health Law Legal Assistant/Paralegal Category total Liberal Arts and Sciences, General Humanities/Humanistic Studies Liberal Arts and Sciences, General Studies and Humanities, Other	4 - 4 - - - 0 0	- - 33 1 - - - 34	0 - - 5 - - - 0	- 17 129 - - - -	- - 1 7 - - - 7	
Technology/Technician Fire Protection, Other Forensic Science and Technology Law Enforcement Intelligence Analysis Category total Legal Professions and Studies Advanced Legal Research/Studies, General Health Law Law Legal Assistant/Paralegal Category total Liberal Arts and Sciences, General Humanities/Humanistic Studies Liberal Arts and Sciences, General Studies and Humanities, Other Liberal Arts and Sciences, Ceneral Studies and Humanities, Other	4 4 4 - 4 0 0 0 1 Studies and Humaniti	- - 33 1 - - 34	0 - - 5 - - 0 0	- 17 129 - - - - - 0 0	- - 1 7 - - 7	
Technology/Technician Fire Protection, Other Forensic Science and Technology Law Enforcement Intelligence Analysis Category total Legal Professions and Studies Advanced Legal Research/Studies, General Health Law Law Legal Assistant/Paralegal Category total Liberal Arts and Sciences, General Humanities/Humanistic Studies Liberal Arts and Sciences, General Studies and Humanities, Other Liberal Arts and Sciences, Ceneral Studies and Humanities, Other	4 4 4 - 4 0 0 1 Studies and Humaniti -	- - 33 1 - - 34 es	0 - - 5 - - 0 0	- 17 129 - - - - - 0	- - 1 7 - - 7	
Technology/Technician Fire Protection, Other Forensic Science and Technology Law Enforcement Intelligence Analysis Category total Legal Professions and Studies Advanced Legal Research/Studies, General Health Law Law Legal Assistant/Paralegal Category total Liberal Arts and Sciences, General Humanities/Humanistic Studies Liberal Arts and Sciences, General Studies and Humanities, Other Liberal Arts and Sciences/Liberal Studies Category total	4 - 4 0 0 1 Studies and Humaniti	- - 33 1 - - 34 es	0 - - 5 - - 0 0	- 17 129 - - - - - 0 0	- - 1 7 - - - 7	
Technology/Technician Fire Protection, Other Forensic Science and Technology Law Enforcement Intelligence Analysis Category total Legal Professions and Studies Advanced Legal Research/Studies, General Health Law Law Legal Assistant/Paralegal Category total Liberal Arts and Sciences, General Humanities/Humanistic Studies Liberal Arts and Sciences, General Studies and Humanities, Other Liberal Arts and Sciences/Liberal Studies Category total Mathematics and Statistics	4 - 4 0 0 1 Studies and Humaniti	- - 33 1 - - 34 es	0 - - 5 - - 0 0	- 17 129 0 0 12 12 7	- - 1 7 - - - 7	
Legal Professions and Studies Advanced Legal Research/Studies, General Health Law Law Legal Assistant/Paralegal Category total Liberal Arts and Sciences, General Humanities/Humanistic Studies Liberal Arts and Sciences, General Studies and Humanities, Other Liberal Arts and Sciences/Liberal Studies	4 - 4 0 0 1 Studies and Humaniti	- - 33 1 - - 34 es - -	0 - - 5 - - 0 0 - - - 221	- 17 129 0 0 12 12 7 1	- - 1 7 - - - - - -	10
Fechnology/Technician Fire Protection, Other Forensic Science and Technology Law Enforcement Intelligence Analysis Category total Legal Professions and Studies Advanced Legal Research/Studies, General Health Law Legal Assistant/Paralegal Category total Liberal Arts and Sciences, General Humanities/Humanistic Studies Liberal Arts and Sciences, General Studies and Humanities, Other Liberal Arts and Sciences/Liberal Studies Category total Mathematics and Statistics Applied Mathematics, General Mathematics, General Mathematics, General Mathematics, General Mathematics, General	4 4 4 - 4 0 0 1 Studies and Humaniti - - 4 - 4	- - 333 1 - - 34 es - - -	0 - - 5 - - 0 0 - - - 221 221	- 17 129 0 0 12 12 7 1 11	- - 1 7 - - - - - - - - - -	
Technology/Technician Fire Protection, Other Forensic Science and Technology Law Enforcement Intelligence Analysis Category total Legal Professions and Studies Advanced Legal Research/Studies, General Health Law Legal Assistant/Paralegal Category total Liberal Arts and Sciences, General Humanities/Humanistic Studies Liberal Arts and Sciences, General Studies and Humanities, Other Liberal Arts and Sciences/Liberal Studies Category total Liberal Arts and Sciences/Liberal Studies Category total Mathematics and Statistics Applied Mathematics, General	4 4 4 - 0 0 1 Studies and Humaniti - - 4	- - 333 1 - - 34 es - - -	0 - - 5 - - 0 0 - - - 221 221	- 17 129 0 0 12 12 7 1	- - 1 7 - - - - - -	

PROGRAM	UNDERGRADUATE CERTIFICATE	CERTIFICATE	ASSOCIATE	BACHELOR	MASTER	DOCTO
Category total	4	-	-	21	11	
Multi/Interdisciplinary Studies						
Dispute Resolution	2	-	-	-	-	
Gerontology	2	1	-	-	-	
Mathematics and Computer Science	-	-	-	34	-	
Multi-/Interdisciplinary Studies, Other	-	0	40	0	-	
Museology/Museum Studies	8	-	-	-	-	
Peace Studies and Conflict	_	0		_	_	
Resolution	12	1	40	24		
Category total Parks, Recreation, Leisure, Fitness.		'	40	34		
Sport and Fitness	-					
Administration/Management	0	-	-	40	13	
Category total	0	-	-	40	13	
Philosophy and Religious Studies						
Philosophy	-	-	-	3	-	
Category total	-	-	-	3	-	
Physical Sciences						
Chemistry, General	-	-	-	5	6	
Geology/Earth Science, General	-	-	-	20	0	
Geophysics and Seismology	-	-	-	0	0	
Physics, General	-	-	-	3	1	
Polymer Chemistry	-	-	-	0	9	
Category total	-	-	-	28	16	
Psychology						
Counseling Psychology	-	-	-	-	3	
Geropsychology	-	-	-	-	2	
ndustrial and Organizational Psychology	-	-	-	-	3	
Psychology, General	-	-	-	99	0	
Psychopharmacology	-	-	-	-	0	
Category total	-	-	-	99	8	
Public Administration Social Work	-	0	-	75	3 45	
Social Work, Other		_	0		-	
Category total	-	0	0	75	48	
Social Sciences						
American Government and Politics United States)	-	-	-	0	-	
Anthropology, General	-	-	-	15	-	
Applied Economics	-	-	-	0	-	
Archeology	8	-	-	-	-	
Criminology	-	-	-	4	-	
conometrics and Quantitative	_	-	_	12	0	
Economics						
Economics, General	-	-	-	8	-	
Geographic Information Science and Cartography	-	0	0	0	1	
Geography	-	-	-	0	0	
nternational Relations and Affairs	-	-	-	0	-	
National Security Policy Studies	-	-	-	-	10	
Political Science and Government, General	-	-	-	49	-	
Political Science and Government, Other	1	-	-	-	5	
Social Sciences, General	0	-	-	1	-	
Social Sciences, Other	-	-	-	0	-	
Sociology, General	-	-	-	8	0	
Jrban Studies/Affairs	-	-	-	-	0	
Category total	9	0	0	97	16	
/isual and Performing Arts Art History, Criticism and	-	-	-	2	_	
isual and Performing Arts	-	-	-	2	-	

▼PROGRAM	UNDERGRADUATE CERTIFICATE	POSTGRADUATE CERTIFICATE	ASSOCIATE	BACHELOR	MASTER	DOCTOR
Conducting	-	-	-	-	3	-
Dance, General	-	-	-	10	-	-
Drama and Dramatics/Theatre Arts, General	-	-	-	2	0	-
Fine Arts and Art Studies, Other	-	-	-	6	-	-
Fine/Studio Arts, General	-	-	-	2	-	-
Graphic Design	-	-	-	31	-	-
Jazz/Jazz Studies	-	-	-	0	-	-
Jewelry Arts	-	-	-	2	-	-
Keyboard Instruments	-	-	-	0	0	-
Music History, Literature, and Theory	-	-	-	0	0	-
Music Performance, General	-	-	-	9	9	-
Music Theory and Composition	-	-	-	3	0	-
Music, General	-	-	-	9	0	-
Photography	-	-	-	1	-	-
Printmaking	-	-	-	1	-	-
Sculpture	-	-	-	1	-	-
Stringed Instruments	-	-	-	0	0	-
Theatre/Theatre Arts Management	-	-	-	-	2	-
Voice and Opera	-	-	-	1	0	-
Category total	-	-	-	82	14	-
Grand total	288	60	393	2,407	551	207

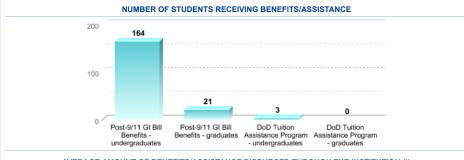
- Data shown are for first majors.
 (-) Program is not offered at this award level.

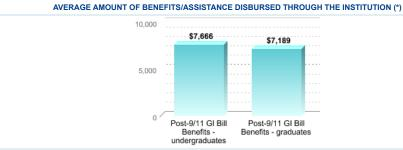
Services and Programs for Servicemembers and Veterans
Yellow Ribbon Program (officially known as Post-9/11 GI Bill, Yellow Ribbon Program)
Credit for military training
Dedicated point of contact for support services for veterans, military servicemembers, and their families
Recognized student veteran organization
Member of Department of Defense Voluntary Educational Partnership Memorandum of Understanding

Tuition policies specifically for Veterans and Servicemembers

www.uakron.edu/veterans

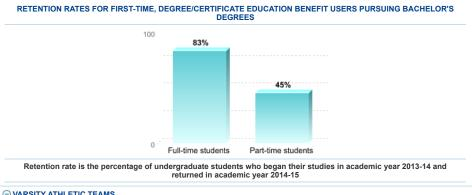
EDUCATIONAL BENEFITS, 2021-2022





(*) One or more average amounts of benefits/assistance are withheld to preserve the privacy of individuals.

RETENTION RATES



O VARSITY ATHLETIC TEAMS

ATHLETICS PARTICIPATION

Sanction Body: NCAA Division I-FBS

VARSITY MEN'S AND WOMEN'S TEAMS	MEN	WOMEN
All Track Combined	96	86
Baseball	39	-
Basketball	16	17
Football	110	-
Golf	-	6
Lacrosse	-	31
Soccer	32	27
Softball	-	34
Swimming and Diving	-	30
Volleyball	-	16
VARSITY COED TEAMS	MEN	WOMEN
Rifle	6	10

■ For further information on varsity athletic teams please visit the OPE Athletics Home Page

ACCREDITATION

INSTITUTIONAL ACCREDITATION

ACCREDITOR	STATUS	NEXT REVIEW DATE
Higher Learning Commission	Accredited since (^(!) 01/01/1914)	08/31/2033

PROGRAMMATIC ACCREDITATION

ACCREDITOR / PROGRAM	STATUS	NEXT REVIEW DATE

Academy of Nutrition and Dietetics, Accredit	ation Council for Education in Nutrition and Dietetics	
Didactic Program in Dietetics	Accredited (02/01/1974 - 12/17/2020)	
Dietetics (DIET) - Coordinated Program in Dietetics	Accredited since (01/01/1975)	06/30/2023

Accreditation Commission for Education in Nursing, Inc. – May 6, 2013 Formerly: National League for Nursing Accrediting Commission

Nursing (MNUR) - Master's program	Accredited (04/01/1982 - 06/30/2006)
Nursing (NUR) - Baccalaureate program	Accredited (12/01/1970 - 06/30/2006)

No Longer Recognized American Association for Marriage and Family Therapy, Commission on Accreditation for Marriage and Family Therapy

Massiana and Cassily Therency (MCT)
Marriage and Family Therapy (MFT) -
Clinical training programs at the mosts

Accredited (07/31/2004 - 04/15/2013) Clinical training programs at the m doctoral, and postgraduate levels

American Bar Association, Council of the Section of Legal Education and Admissions to the Bar

Law (LAW) - Professional schools	Accredited since (^(!) 07/01/1961)	08/31/2024
American Psychological Association, Commission	on Accreditation	
Counseling Psychology (COPSY) - PhD Doctoral programs	Accredited since (04/13/1990)	12/31/2029

American Speech-Language-Hearing Association, Council on Academic Accreditation in Audiology and Speech-Language

Audiology (AUD) - Graduate degree programs	Accredited (06/01/1978 - 07/01/2003)	
Clinical doctoral program in Audiology	Accredited since (07/01/2003)	08/01/2023
Speech-Language Pathology (SLP) - Graduate degree programs	Accredited since (06/01/1978)	02/01/2022

Commission on Collegiate Nursing Education		
Nursing (CNDNP) - Nursing education programs at the doctorate degree levels	Accredited since (10/20/2014)	09/01/2025
Nursing (CNURED) - Nursing education programs at the baccalaureate degree levels	Accredited since (04/08/2006)	09/01/2025
Nursing (CNURED) - Nursing education programs at the graduate degree levels	Accredited since (04/08/2006)	09/01/2025

ACCREDITOR / PROGRAM	STATUS	NEX	T REVIEW DATE
Council on Accreditation of Nurse Anesthesia	Educational Programs		
Nurse Anesthesia (ANEST) - Institutions and programs at the master's degree, post master's certificate or doctoral degree levels	Accredited since (^(!) 01/01/1967)		05/31/2026
Joint Review Committee on Education in Radi	ologic Technology		
Radiologic Technology (RAD) - Programs	Accredited (07/01/2016 - 06/25/2019)		
for radiographers No Longer Recognized National Council for Accre	editation of Tanahay Education		
Teacher Education (TED) -	editation of Teacher Education		
Baccalaureate and graduate programs for the preparation of teachers and other professional personnel for elementary and secondary schools	Accredited since (01/01/1954)		12/31/2016
INTERNSHIP/RESIDENCY			
ACCREDITOR / PROGRAM / DEPARTMENT	STATUS	NEX	T REVIEW DATE
American Psychological Association, Commis	ssion on Accreditation		
Professional Psychology (IPSY) - Predoctoral internship programs Counseling Center	Accredited since (05/03/1990)		12/31/202
(!) Estimated date For more detailed information on accreditation Database of Accredited Postsecondary Instituti CAMPUS SECURITY AND SAFETY			visit OPE's
ON-CAMPUS	2040	9999	
Criminal Offenses	2019 0	2020 0	202
a. Murder/Non-negligent manslaughter b. Negligent manslaughter	0	0	
c. Rape	10	2	
d. Fondling	6	2	
e. Incest	0	0	
f. Statutory Rape	0	0	
g. Robbery	0	1	
h. Aggravated assault	3	1	
i. Burglary	1	4	
j. Motor vehicle theft	1	2	
k. Arson	0	0	
VAWA Offenses	2019	2020	202
a. Domestic violence	0	1	
b. Dating violence	4	4	
c. Stalking	11	1 2000	202
Arrests a. Weapons: carrying, possessing, etc.	2019 0	2020 1	202
b. Drug abuse violations	13	7	
c. Liquor law violations	5	1	
Disciplinary Actions	2019	2020	202
a. Weapons: carrying, possessing, etc.	0	0	
b. Drug abuse violations	91	56	3
c. Liquor law violations	143	75	4
ON-CAMPUS STUDENT HOUSING FACILITIES			
 On-campus Student Housing Facilities statistic 	s are a subset of On-Campus statistics.		
Criminal Offenses	2019	2020	202
a. Murder/Non-negligent manslaughter	0	0	
b. Negligent manslaughter	0	0	
c. Rape	7	2	
d. Fondling	5	1	
e. Incest	0	0	
	0	0	
f. Statutory Rape	0	0	
f. Statutory Rape g. Robbery	0		
f. Statutory Rape g. Robbery h. Aggravated assault	0		
f. Statutory Rape g. Robbery h. Aggravated assault i. Burglary	0	1	
f. Statutory Rape g. Robbery h. Aggravated assault i. Burglary j. Motor vehicle theft			
f. Statutory Rape g. Robbery h. Aggravated assault i. Burglary	0	1 0	
f. Statutory Rape g. Robbery h. Aggravated assault i. Burglary j. Motor vehicle theft k. Arson	0 0	1 0 0	

c. Stalking	6	1	2
Arrests	2019	2020	2021
a. Weapons: carrying, possessing, etc.	0	0	0
b. Drug abuse violations	3	2	1
c. Liquor law violations	1	0	0
Disciplinary Actions	2019	2020	2021
a. Weapons: carrying, possessing, etc.	0	0	0
b. Drug abuse violations	81	54	36
c. Liquor law violations	132	75	49

- The crime data reported by the institutions have not been subjected to independent verification by the U.S. Department of Education. Therefore, the Department cannot vouch for the accuracy of the data reported here.
- The crime statistics displayed only includes On-Campus data associated with the main campus as listed on College Navigator.
 For statistics associated with each campus location, off campus data, and for additional information covering Hate Crimes, and Fire statistics see https://ope.ed.gov/campussafety.
- The On-Campus data do not include incidents that: (a) took place on public property, including thoroughfares, streets, sidewalks, and parking facilities, that is within the campus, or immediately adjacent to and accessible from the campus; (b) took place on any building or property owned or controlled by a student organization that is officially recognized by the institution; or (c) took place on any building or property owned or controlled by an institution that is used in direct support of, or in relation to, the institution's educational purposes, is frequently used by students, and is not within the same reasonably contiguous geographic area of the institution
- For more resources on Campus Security, see https://www2.ed.gov/admins/lead/safety/campus.html.

COHORT DEFAULT RATES

THREE-YEAR OFFICIAL COHORT DEFAULT RATES

FISCAL YEAR	2019	2018	2017
Default rate	2.8%	7.4%	10.0%
Number in default	139	386	575
Number in repayment	4,847	5,208	5,695

- These default rates apply to all locations of this institution.
- For further information on default rates please visit the <u>Default Management Home Page</u>. This school system's six-digit OPE ID is 003123.

AID PROGRAMS

■ Federal Direct Loan (Direct Loan)

English | Español | Mout | Search Plug-in

College Navigator Home | College Costs | Prepare | Financial Aid | Careers

IES NCES National Center for Education Statistics

Explore the Institute of Education Sciences

IES
Home
About
Publications
Data
Funding

NCER
NCES
Home
About
Programs
Publications
Data
Data Training
School Search
News
Kids' Zone

IES Centers

IES Policies and Standards

ED Data Inventory
IES Diversity Statement

NCES Statistical Standards Peer Review Process

Privacy and Security Policies

Public Access Policy

Contact Us

U.S. Department of Education

Additional Resources

ERIC

Sitemap

Organizational Chart